

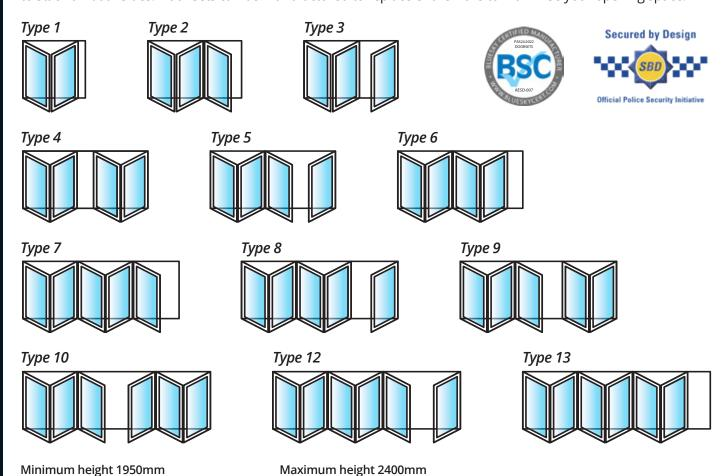


### **Configurations**

Minimum width 1400mm

Minimum sash width 600mm

Available in a range of styles and designs, panels can be stacked inside or outside of the room, to the left, right or split to stack on both sides. Door sets can be manufactured to replace entire walls to maximise your opening space.



All configuration have lever/lever handles on the prime leaf with the exception of types 1, 4, 6 and 13 which are internal handles only.

Maximum width 6300mm

Maximum sash width 1200mm

## 'Choices' Aluminium BSF70 Bi-fold





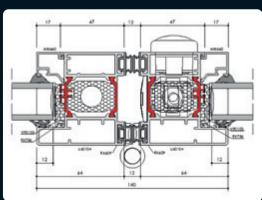
# The *Standard* 'Choices' aluminium Bi-fold door is the Optio BSF70 HI

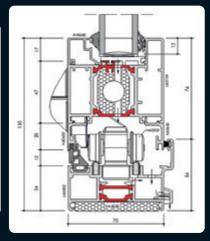
An intelligent combination of form and function, our highly versatile and market leading Bi-fold sliding door systems gives you maximum control over the style and operations of the doors.



#### **Design Features**

- ✓ Internally beaded with a softline sash
- ✓ Stainless Steel Wheels
- ✓ Unique flush line pop up handle
- ✓ Magnetic catch for prime/slave leaf
- ✓ All configurations open in and open out
- ✓ Thermally broken aluminium sections
- ✓ 28mm sealed unit
- ✓ Black or White lever/lever prime handles
- ✓ Black or White internal pop-out handles
- ✓ 'U' value 1.4W/m<sup>2</sup>K
- ✓ QuiK-Clip 28mm Bead for ease of glazing installation







View QuikClip video online www.cwgchoices.com/quikclip

#### **Colour Options** for fast delivery

White RAL 9910hg









#### **Upgrades/Options**

- ✓ Low threshold (no weather rating)
- ✓ A range of RAL single or dual colour
- ✓ PAS 24 / Doc Q / SBD
- ✓ Mechanically jointed outer frame
- ✓ 'U' Value 1.1W/m<sup>2</sup>K with Triple Glazed Low-E Plus
- ✓ Brushed chrome prime handles
- ✓ Intermediate Lever handle as an alternative to the Pop-out T handle. Colours: Black, White, Silver, Grey RAL7016, Chrome



Flush line pop-out handle



Intermediate lever handle option



Stainless steel wheels



Floating corner post option

